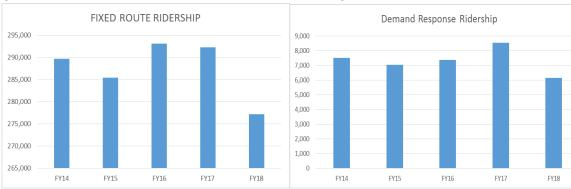
## NANTUCKET REGIONAL TRANSIT AUTHORITY PERFORMANCE MEASURES 2018

## **Operations Metrics - FY18**

Fixed Route Ridership

Standard: 285,521 Goal: 300,000

5 Year Trend



Fixed Route Cost/Passenger Standard: \$5.23 Goal: \$4.50 5 Year Trend



Demand Response Cost/Passenger Standard: \$33.02 Goal: \$29.00 5 Year Trend

Demand Response Ridership

Goal: 7,500

Standard: 7,326

5 Year Trend



# Operations Metrics - 2018 Season

Fixed Route On Time Performance

Standard: N/A - Goal: 100% All Routes and System Wide

April 2018 Miacomet Route Mid Island Route Sconset via Old South Route Town to Nobadeer System Wide	99% 100% 100% 100% <b>100%</b>
May 2018 Madaket Route Miacomet Loop Mid Island Loop Sconset via Old South Road Route Town to Nobadeer System Wide	99% 92% 92% 99% 100% <b>98%</b>
June 2018 Airport Route Jetties Beach Madaket Route Miacomet Loop Mid Island Loop Sconset via Milestone Road Route Sconset via Old South Road Route Sconset via Polpis Road Route Surfside Beach Route System Wide	98% 96% 100% 99% 99% 98 % 98% 100% 98%
July 2018 Airport Route Jetties Beach Madaket Route Miacomet Loop Mid Island Loop Sconset via Milestone Road Route Sconset via Old South Road Route Sconset via Polpis Road Route Surfside Beach Route System Wide	89% 97% 98% 98% 96% 99% 93% 100% 98%

August 2018 Airport Route Jetties Beach Madaket Route Miacomet Loop Mid Island Loop Sconset via Old South Road Route Sconset via Milestone Road Route Sconset via Polpis Road Route Surfside Beach Route System Wide	99% 98% 98% 99% 98% 95% 99% 94% 87%
September 2018 Airport Route Jetties Beach Madaket Route Miacomet Loop Mid Island Loop Sconset via Milestone Road Route Sconset via Old South Road Route Sconset via Polpis Road Route Surfside Beach Route System Wide	99% 97% 98% 99% 100% 97% 99% 95% 100% <b>98%</b>
October 2018 Miacomet Loop Mid Island Loop Sconset via Old South Road Route Town to Nobadeer System Wide	96% 100% 100% 99% <b>99%</b>
November 2018 Miacomet Loop Mid Island Loop Sconset via Old South Road Route Town to Nobadeer System Wide	100% 100% 100% 100% <b>100%</b>

December 2	2018	3
------------	------	---

Miacomet Loop	99%
Mid Island Loop	100%
Sconset via Old South Road Route	100%
Town to Nobadeer	99%
System Wide	100%

### 2018 Season

System Wide	98%
Surfside Beach Route	96%
Sconset via Polpis Road Route	97%
Sconset via Nobadeer Farm Road	100%
Sconset via Old South Road Route	98%
Sconset via Milestone Road Route	98%
Mid Island Loop	98%
Miacomet Loop	98%
Madaket Route	98%
Jetties Beach	97%
Airport Route	97%
<u>2010 0000011</u>	

Demand Response On Time Performance Standard: 93% Goal: 95%

Quarterly Trend:

July 1, 2017 – September 30, 2017	93%
October 1, 2017 – December 31, 2017	93%
January 1, 2018 – March 31, 2018	94%
April 1, 2018 – June 30, 2018	93%

<u>Safety Metrics – FY18</u> Fixed Route Safety Data - Reportable Incidents

Standard: 0 Goal: 0

5 Year Trend:

FY14: 0 FY15: 0 FY16: 0

FY17: 1 FY18: 1

Demand Response Safety Data - Reportable Incidents

Standard: 0 Goal: 0

5 Year Trend:

FY14: 0

FY15: 0

FY16: 0

FY17: 0

FY18: 0

Fixed Route Safety Data – Injuries Standard: 0 Goal: 0

5 Year Trend

FY14: 0 FY15: 0

FY16: 0

FY17: 0 FY18: 1

Demand Response Safety Data - Injuries

Standard: 0 Goal: 0

5 Year Trend

FY14: 0

FY15: 0

FY16: 0

FY17: 0

FY18: 0

#### **Maintenance Metrics - FY18**

Preventative Maintenance Schedule

Fixed Route Demand Response Standard: 100% Goal: 100% Standard: 100%

Goal: 100%

FY14: 100% FY15: 100% FY16: 100% FY17: 100% FY17: 100%

FY18: 100%

**Inventory Valuation** 

Fixed Route Demand Response

FY18: 100%

FY14 Fuel: monthly
FY14: Parts: monthly
FY14: Tires: monthly
FY15: Tires monthly
FY15 Fuel: monthly
FY15 Fuel: monthly

FY15: Parts: monthly

FY15: Tires monthly

FY16: Tires monthly

fuel and parts are not stored

FY16: Fuel: monthly FY16: Parts: monthly

FY16: Tires: monthly

FY17: Fuel: monthly

FY17: Parts: monthly

FY17: Tires: monthly FY18: Fuel: monthly

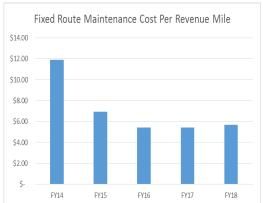
FY18: Parts: monthly

FY18: Tires: monthly

Maintenance Cost/Revenue Mile Fixed Route

Standard: \$7.07 Goal: \$6.50

5 Year Trend:



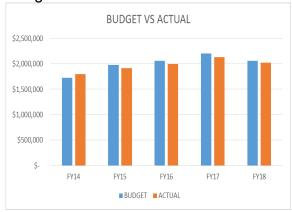
Demand Response Standard: \$3.95 5 Year Trend:



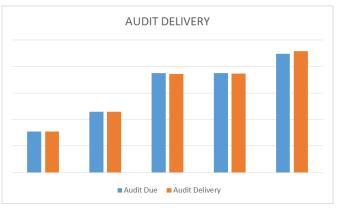
Goal: \$3.00

## **General Administration Metrics - FY18**

## **Budget to Actual**



# **Audit Delivery**



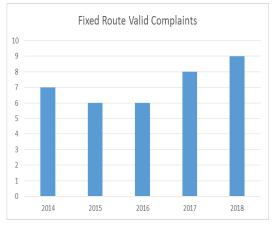
# **Customer Service Metrics – 2018 Season**

Valid Complaints/Season

Fixed Route

Standard: 7 Goal: 6

5 Year Trend



Valid Complaints/Year Demand Response Standard: <1 Goal: 0 5 Year Trend: 0

