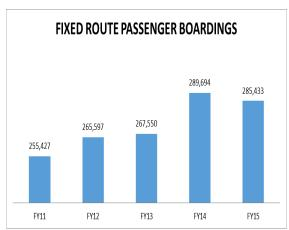
### NANTUCKET REGIONAL TRANSIT AUTHORITY PERFORMANCE MEASURES 2015

### **Operations Metrics**

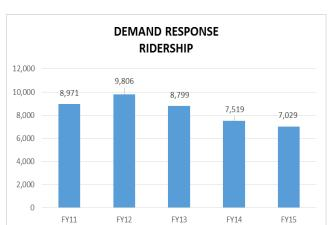
Fixed Route Ridership

Standard: 272,740 Goal: 290,000

5 Year Trend



Demand Response Ridership Standard: 8,425 Goal: 8,500 5 Year Trend



Fixed Route Cost/Passenger Standard: \$4.90 Goal: \$4.50 5 Year Trend



Demand Response Cost/Passenger Standard: \$30.51 Goal: \$28.00 5 Year Trend



# **Operations Metrics**

Fixed Route On Time Performance Standard: N/A - Goal: 100% All Routes and System Wide

May 2015 Madaket Route Miacomet Loop Mid Island Loop Sconset via Old South Road Route Route System Wide	99% 82% 99% 100% <b>99%</b>
June 2015 Airport Route Ferry Connector Jetties Beach Madaket Route Miacomet Loop Mid Island Loop Sconset via Milestone Road Route Sconset via Old South Road Route Sconset via Polpis Road Route Surfside Beach Route System Wide	97% 100% 99% 98% 98% 99% 100% 99% 99%
July 2015 Airport Route Ferry Connector Jetties Beach Madaket Route Miacomet Loop Mid Island Loop Sconset via Milestone Road Route Sconset via Old South Road Route Sconset via Polpis Road Route Surfside Beach Route System Wide	97% 100% 98% 99% 95% 98% 98% 98% 99% 93% <b>97%</b>
August 2015 Airport Route Ferry Connector Jetties Beach Madaket Route Miacomet Loop Mid Island Loop Sconset via Milestone Road Route Sconset via Old South Road Route Sconset via Polpis Road Route Surfside Beach Route	98% 100% 96% 98% 99% 99% 97% 98% 97%

System Wide		98%
September 2015 Airport Route Ferry Connector Jetties Beach Madaket Route Miacomet Loop Mid Island Loop Sconset via Milestone Road Route Sconset via Old South Road Route Sconset via Polpis Road Route Surfside Beach Route System Wide		97% 100% 100% 96% 98% 99% 99% 99% 99% 98%
October 2015 Ferry Connector Miacomet Loop Mid Island Loop Sconset via Old South Road Route System Wide		100% 98% 99% 99% <b>99%</b>
2015 Season Airport Route Ferry Connector Jetties Beach Madaket Route Miacomet Loop Mid Island Loop Sconset via Milestone Road Route Sconset via Old South Road Route Sconset via Polpis Road Route Surfside Beach Route System Wide		97% 100% 98% 98% 95% 99% 99% 99% 97% <b>98%</b>
Demand Response On Time Performan Standard: 94% Goal: Quarterly Trend:		
July 1, 2014 – September 30, 2014 October 1, 2014 – December 31, 2014 January 1, 2015 – March 31, 2015 April 1, 2015 – June 30, 2015	96% 94% 93% 92%	

### **Safety Metrics** Fixed Route Safety Data - Reportable Incidents Standard: 0 Goal: 0 5 Year Trend: FY11: 0 FY12: 0 FY13: 1 FY14: 0 FY15: 0 Demand Response Safety Data - Reportable Incidents Standard: 0 Goal: 0 5 Year Trend: FY11: 0 FY12: 0 FY13: 0 FY14: 0 FY15: 0 Fixed Route Safety Data - Injuries Standard: 0 Goal: 0 5 Year Trend FY11: 0 FY12: 0 FY13: 1 FY13: 0 FY14: 0 FY15: 0 Demand Response Safety Data - Injuries Standard: 0 Goal: 0 5 Year Trend

FY11: 0 FY12: 0 FY13: 0 FY14: 0 FY15: 0

#### **Maintenance Metrics**

Preventative Maintenance Schedule

Fixed Route

Standard: 100% Goal: 100% Standard: 100% Goal: 100%

**Demand Response** 

FY11: 100% FY12: 100% FY13: 100% FY14: 100% FY15: 100% FY15: 100% FY15: 100%

**Inventory Valuation** 

Fixed Route

FY11 Fuel: monthly

FY11: Parts Inventory: monthly

FY12 Tires: monthly

FY12 Tires: monthly

FY11: Tires: monthly
FY12 Fuel: monthly
FY12: Parts Inventory: monthly
FY15 Tires: monthly
FY15 Tires: monthly

FY12: Tires: monthly Do not stock parts or fuel

FY13 Fuel: monthly

FY13: Parts Inventory: monthly

FY13: Tires: monthly FY14 Fuel: monthly

FY14: Parts Inventory: monthly

FY14: Tires: monthly FY15 Fuel: monthly

FY15: Parts Inventory: monthly

FY15: Tires: monthly

Maintenance Cost/Revenue Mile

**Fixed Route** 

Standard: \$5.50 Goal: \$4.70

5 Year Trend:



Demand Response Standard: \$2.43

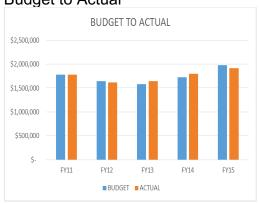
Standard: \$2.43 Goal: \$2.35

5 Year Trend:

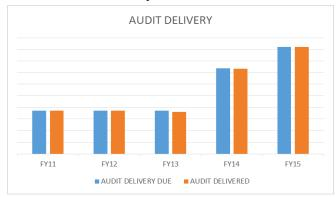


# **General Administration Metrics**

### **Budget to Actual**



# **Audit Delivery**



# **Customer Service Metrics**

Valid Complaints/Season Fixed Route Standard: 8 Goal: 7

5 Year Trend



Valid Complaints/Year Demand Response Standard: <1 Goal: 0

5 Year Trend: 0

